AIR HANDLING UNITS MANDÍK





CONTENT

2

| The Company | 3 |
|---|---|
| Unit Description | 4 |
| Product Range of Air Handling Units | 5 |
| Inbuilt Types | 7 |
| Airhandling Units Mandík in Hygienic Design1 | 0 |
| Air Handling Units Mandík in EX-Proof Design1 | 1 |
| Compact Airhandling Units | |
| Airhandling Units Mandík with Heat Pump1 | |
| Control System | 4 |
| Touch Panel Climatix | 5 |
| Selection Software AHUMAN | 6 |
| Components of Units | 8 |
| Photo Gallery | |

Company Headquarters









SAFAN Press Brakes

TRUMPF TC 5000 Cutting Presses

Powder Paint Shop

ABOUT MANDÍK, a. s.

Established in 1990, MANDÍK, a.s. is a Czech, family owned company. At present it is one of the most significant manufacturers of air-handling and fire fighting components, air handling units and industrial heating systems.

The company wins recognition on the European market above all by its focus on high quality, flexibility and services to support the delivered products. The current level of the company's technical ability is documented by supplies for subways, tunnels and nuclear power plants in many European countries.

The company observes the rules of quality management according to ISO 9001, KTA 1401, 10CFR APP10, and is a member of RLT, the German association of air-handling equipment manufacturers. The company has all the required certificates according to European standards, and has been certified by Eurovent, TUV SUD Industrie Service GmbH according to EN 1886.

In addition to the domestic market, the sales activities of MANDÍK, a.s. also cover a number of other European countries, where its products are delivered in collaboration with our foreign partners.

At everyday work the company places emphasis on environment protection and occupational safety. Observance of strict European environmental and OHS standards is a common rule, which is uncompromisingly required by the company management. The company contributes to environment protection also by operating its own renewable energy resources and by the widest possible use of energy-saving appliances.

Our objective is maximum satisfaction of our customers, and last but not least creating comfortable working environment for our employees.

A+ A В ध 🎯 स 🎯 स 🎯 at the Co Eurovent certificate Energy efficiency certificate RLT-TÜV-01 PROBLÉSENT O SHOOL 10. The second CERTIFIKAT VÝROBKU E. IIP/CEQUIDED Section Constraint Sectors (Sectors) Ten - of a finite or one of the second MANDIK, S.A. Institute IIII, DIT IN Features MANDIK, S.A. Institute IIII, NIT IN Features Contrast Contrast Contrast and the second party is a set of the second se a platitat minute annualisi i attacanta in Mara unterpri dankiris fatemati antifatis And which is said in the set of the state of the set of Supervised using 1 μ^{0} decays spaces 5 μ 4 order) decay instanti logarith logarith spaces space (see order) and the space space of the space space (see order) and the space of the -----MANDIK Declaration of Conformity AHU – Product certificate () 0 tree, Canits reported -CERTIFICATE CERTIFIKÁT CERTIFICATE E-21-00258-15 E-31-00250-18 Same under the VICTOR CT DECEMBENTS, ATT 14 VALUETAR State Aposto - Coast Resett BRACH, AT Konstanti patek Konk contra atama ingene Ingata con diser anany atama pate dagan contra satura atama atama dise contra ta Ministerio parate destri a contri un pesso della ingenera antici della contri alla seguera di una ingenera antici della contri alla seguera di una i mana di una seguera di una seguera di una i mana di una seguera di una seguera di una i mana di una seguera di una seguera di una seguera di una i mana di una seguera di una seguera di una seguera di una i mana di una seguera di una seguera di una seguera di una seguera di una i mana di una seguera 223 221 the second bills the second barry with any one and any trail and the second barry with the second barry parts and part bar, but manufacture are against present and parts bar. recently here the set of the set Dana oralar No. 4. No. 1. No. 1. S. 1. Sector of a sector owner will give more Construction of the second second Construction and the Construction of the International Construction of the Constructio 1000000 MITSUN COL Constant of the local division of the local Particular sector sector al provide de la construcción de la construcc Property little in access in the same will start The Engineering that Indian, Annu Education, Annual condition for the process-structure produce and the maximum processing of some differentiable dimensioner Registerio and the for-the description of advectory of the source o 6 in terms ing treatment Certificate of electromagnetic Declaration of Conformity Certificate of electrical safety AHUs, including compatibility in residential control system and industrial buildings

Certificates

CERTIFICATE

AHU MANDIA


MARCH, A.L.





0

3



- MANDIK
- AHUs in Atex design

UNIT DESCRIPTION

Use and working conditions

The MANDÍK air conditioning units, lines M (square section), P (rectangle section) and T (rectangle section), are intended for air transport and treatment in ventilation and air conditioning systems. The air transported by the unit must be freed from mechanical impurities and gaseous

Air conditioning unit variants

The Mandík air conditioning units can be designed in different variants. The customer can choose the surface treatment of the panel inner and outer sides (galvanized sheet, stainless sheet and panel painting). The painting is carried out in our own powder paint shop and brings a great advantage in form of protection of the sheet cutting edges against corrosion. If the unit is situated in closed machine room, chambers are designed in indoor version. admixtures which could cause clogging of inbuilt items or corrosion of the unit material. The units are intended for environment without explosion hazard, with a range of ambient temperature of -30 °C to +40 °C.

If the unit is to be situated in open space, outdoor version of unit chambers is designed. The units can be also designed in sanitary version or in ATEX version for environments with explosion hazard.

The MANDÍK air conditioning units can be designed in energy classes and equipped with a certified energy label ac-



The casing parameters are certified by the TÜV-SÜD Munich testing laboratory according to EN 1886. The parameters apply to the complete output value line of M, P and T air conditioning outputs, 500 – 100 000 m³/h.

| Mechanical stability: Leakage between filt | D1 (M) er and frame: < 0.5 % – | - F9 (M) |
|---|-----------------------------------|-----------|
| Variants of casing: | | |
| Thermal isolation | Thermal bridges | Tightness |
| Т3 | TB2 | L1 |
| T2 | TB1 | L1 |
| Т1* | TR1* | 1 2* |

| Casir | ig atten | uation | in banc | ł | | | |
|-------|----------|--------|---------|------|------|------|------|
| Hz: | 125 | 250 | 500 | 1000 | 2000 | 4000 | 8000 |
| dB | 14 | 23 | 26 | 36 | 38 | 40 | 47 |

* In this variant have panels 100 mm thick

Production of air handling units







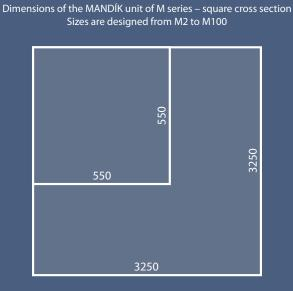


PRODUCT RANGE OF AIR HANDLING UNITS

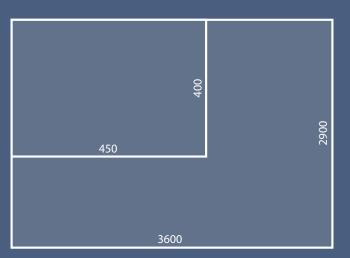
KJM Mandík units should be designed with Eurovent and RLT certification (M, P, T marking) or without these certificates (M+, P+, T+ marking)

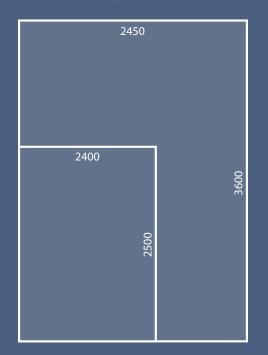
Except these standardized sizes should be designed in Dynamic sizes where you can choose exact profile

- Output line of units according to EN 12 7001
- Height of base frame:
 - up to size M18/P18 120 mm
 - from size M20/P20 150 mm
 - from size T56 150 mm



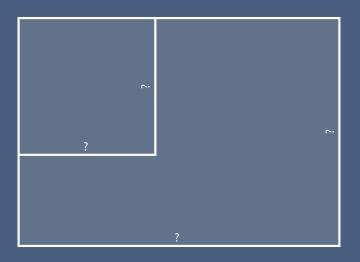
Dimensions of the MANDÍK unit of P series - rectangular cross section Sizes are designed from P1 to P100





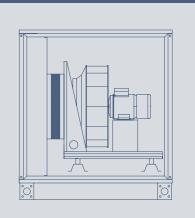
Dimensions of the MANDÍK unit of T series - rectangular cross section Sizes are designed from T56 to T90

Dimensions of the MANDÍK unit of DYNAMIC series - square/rectangular cross section*




- * Ratio between width and height or height and width cannot exceed 3
- * Exact airflow in section depends on the need for Ecodesign
- ** Dimensions are valid for panel thickness 50 mm, for T1/TB1 it is necessary to add 100 mm

INBUILT TYPES



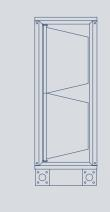
Fans

- inbuilt fan in compact version with backward-bent blades
- composite or steel version of fan impeller
- the fan parameters correspond to challenging operation conditions (high flows, high pressures, high effects, optimal acoustic properties)
- the fans comply with the requirements of ErP 2018



Frame filters

- most frequently used as first degree filtration – pre-filter
- filtering class G3 to F7
- filter material glass fibre or synthetic fibre
- leakage between filter element and frame <0.5 %</p>



Bag filters

- filtering class G3 to F9
- filter element length 360, 500 or 630 mm
- filter material glass fibre or synthetic fibre
- leakage between filter element and frame <0.5 %</p>



Metalic filters

- most frequently used for separation of grease and oil aerosols
- filtering class G3
- filter material intertwined aluminium fibres
- leakage between filter element and frame <0.5 %</p>

| °, | ૾૾ૺ |
|----|-----|

Active coal filters

- the filter material is situated in metal cartridges
- serve for separation of pollutants and smells at molecular level
- recoverable filter material



Steam heaters

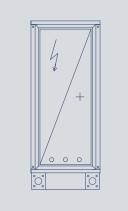
- Cu/Al fin exchanger
- heat-carrying agent: saturated vapour
- the exchanger connectors have threaded ends

8



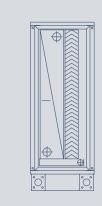
Water heaters

- Cu/Al fin exchanger
- heat-carrying agent: water/antifreeze
- the exchanger connectors have threaded ends
- the exchangers are fitted with bleeder valves



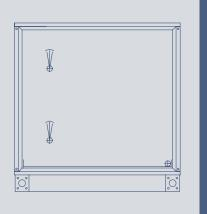
Electric heaters

- coiled heating bars of different powers
- stainless or steel version
- connection of heating bar groups in sections



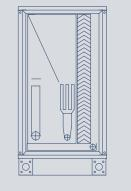
Water coolers

- Cu/Al fin exchanger
- heat-carrying agent: water/antifreeze
- the exchanger connectors have threaded ends
- the exchangers are fitted with bleeder valves
- the chamber is fitted with a descent tank for condensate discharge
- possible fitting with drop eliminator



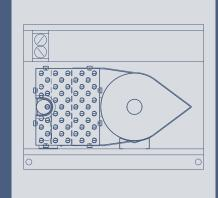
Humidifiers

- the chamber is intended for fitting of distribution tubes of steam humidifier, adiabatic, or high-pressure humidifier
- the chamber is fitted with a descent tank for condensate discharge



DX coolers / heaters

- Cu/Al fin exchanger
- heat-carrying agent: R407C, R410A coolant and others
- the exchanger connectors are ready for soldering
- the chamber is fitted with a descent tank for condensate discharge
- possible fitting with drop eliminator



Gas and oil heaters

- double-draught tube exchanger with indirect air heating of own design
- version with or without bypass
- stainless exchanger version
- operation fuel natural gas or propane and others
- possible delivery including flue gas discharge

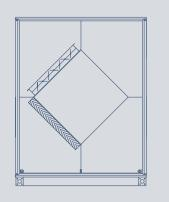
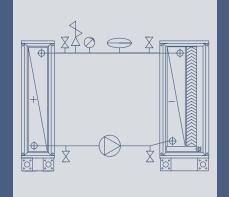


Plate heat exchangers

- optional choice between counter-flow or cross-flow plate heat exchanger
- aluminium exchanger with possible anti-corrosion surface treatment
- recuperator equipped with bypass damper
- possible fitting of mixing damper
- possible fitting with drop eliminator



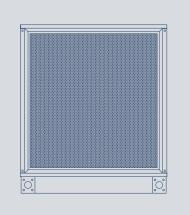
Glycol recovery coils

- recuperation with the help of fin heat exchangers
- heat-carrying agent: liquids/antifreeze



Rotary exchangers

- optional choice of different recuperation efficiencies
- aluminium exchanger with possible surface treatment for humidity transfer
- possible fitting of flushing chamber
- recuperator fitted with motor and belt gear



Silencers

- wing noise dampeners
- lengths of dampening wings 600, 1000, 1200, 1500 mm
- the wing shape optimized to reduce the own aerodynamic noise

| | 0 | |
|---|---|--|
| 0 | | |

Damper chambers

- the chambers are fitted with inner or outer regulation dampers
- possible fitting with tank for condensate drainage



Free chambers

- optional choice of chamber length
- possible fitting with tank for condensate drainage
- possible fitting with service hole

End walls

- possible fitting with different end items
- regulation valves, dampening elements, rain louvers, protective and regulation adapters

AIRHANDLING UNITS MANDÍK IN HYGIENIC DESIGN



Before designing, it is necessary to know the difference between a "hygienic" unit and a unit certified as "hygienic quality product with adequate facilities for proper air distribution" (all units on the market must have it). The hygienic units are designed to prevent dust or fungus from settling and are designed to clean interior surfaces quickly and easily with detergents.

Properties of hygienic units:

- Chambers with smooth inner surfaces, without creases and protrusions
- The units can be painted or in stainless steel condition (galvanized on the outside)
- Only tight recuperators plate "crossflow" or glycol types
- The cross-sectional speed should not exceed 2.5 m/s
- Special silencer sliding-block guides
- Using multiple filtration from M5 to F9
- A HEPA filter can be used according to customer requirements
- Free chambers with doors for convenient cleaning of heat exchangers and all compartments in the unit
- Possibility of using service windows and LED lighting in the unit

Hygienic units are designed in accordance with the following standards:

- Austrian standards Ö-NORM H6020
- German standards VDI 6022

AIR HANDLING UNITS MANDÍK IN EX-PROOF DESIGN

Mandik a.s. Atex units are designed so as not to cause an explosion due to the discharge of electrostatic electricity. All non-conductive connections are interconnected by a guide cable (e.g. camera interconnection, frame connection, damping insert with the unit, etc.).

For explosion-proof design, only certified components (motors, fans, actuators, etc.) can be used. All electrical components must be fully grounded and the unit itself must also be grounded using the grounding point on the fan chamber. All connections must be protected against unauthorized unscrewing. For outdoor versions it is necessary to provide protection against lightning strikes. Service openings must be protected against unauthorized opening. If condensate is formed in the unit, an aluminium drop eliminator must be used.



Mandík airhandling units can be operated in the explosive atmospheres:

- Zone: 1; 2 (A; B)
- Group of equipment: II
- Category of equipment: 2; 3
- Type of explosive substance: G
- Group of gases: IIA; IIB
- Temperature class: T1-T4

Explosion-proof units are design in agreement with:

- EN 13463 Non-electrical equipment intended for use in potentially explosive atmospheres
- EN 1127 Explosive atmospheres
- EN 60079-20 Explosive atmosphere
- Directive 2014/34/EU of the European parliament and of the council

COMPACT AIRHANDLING UNITS



CHARACTERISTICS

In terms of energy efficiency:

- Designed with regard to EcoDesign 2018
- High recovery efficiency at low pressure drop
- Stepless control of the recuperator power
- Constant frost protection with the possibility of mixing indoor and outdoor air for optimum temperature of supply air

In terms of construction:

- Plug&Play unit completely premounted with CS components and a control box already in the factory
- Compact dimensions
- Ductwork connection upside (round or rectangular)
- Connection of pipes and electrical cables from above
- Smooth inner surfaces

In terms of maintanance:

- Advanced and well-arranged control panel (internet connection, visualization...)
- Possibility of connection to the control system via tablet, smart phone or directly from the controller on the unit

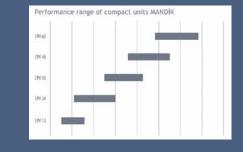
- Free-cooling option
- EC fans
- Use of special sealing profile to reduce heat loss through the sandwich panel

ready

2018

- Clean outdoor design
- Special profile ensuring high unit tightness and optimal temperature characteristics
- The control box is located inside the unit
- All actuators are located inside the unit
- The units are equipped with a base frame
- Safe operation and maintenance
- Possibility of quick removal of panels from the service side
- Emphasis on ease of operation and replacement of all parts of the unit

Compact supply and exhaust units are designed for central air supply to rooms. The units are designed for indoor installation. They are equipped with a counter-flow plate heat exchanger, heating and cooling. If necessary, it is possible to fit a mixing damper for air mixing or circulation. Airflow from 500 to 6800 m³/h. By default, the units are supplied as "plug & play".



EQUIPMENT:

Supply part:

- Compact filter F7 (possibility also M5)
- Damper on intake of fresh air
- By-pass of recuperator
- Plate heat exchanger
- EC fan
- Air heater electric, water or direct
- Cooling
- Flexible connection on inlet and outlet side

Exhaust part:

- Compact filter M5 (possibility also F7)
- Plate heat exchanger
- Possibility of mixing of fresh air and circulated air
- EC fan
- Flexible connection on inlet and outlet side •

Parameters of casing In agreement with EN 1886

 Mechanical stability:
 D1

 Leakage of casing:
 L1

 Leakage between filter and frame:
 0,5% - F9

 Thermal isolation:
 T3, T2 or T1

 Thermal bridges:
 TB2 or TB1

Type of filters, possibility of mixing, possibility of cooling or heating and type of it is depend on exact customer needs and could be changed

AIRHANDLING UNITS MANDÍK WITH INTEGRATED HEAT PUMP AND POSSIBILITY OF REVERSATION

Attention! Units with heat pump are not EUROVENT certified!"

Units with an integrated heat pump are equipped with a plate or rotary heat exchanger and integrated cooling circuit with the possibility of reversing for the heating mode in the middle-season period. They are manufactured in both indoor and outdoor versions. The advan-

SUMMER REGIME

Fresh air is pre-cooled on the recuperation using cooler indoor air. After the heat exchanger, the air is cooled down to the required temperature on the heat pump evaporator. The recovered heat is transferred to the exhaust air using a compressor and a condenser. The evaporation temperature is about 10 °C to prevent or minimize evaporator freezing and the need for defrosting. It is always recommended to use digital control compressors for finer control at the lower limit of compressor performance.

tage is the high efficiency of the unit (usually A+) and the associated low operating costs. Heat pump units are manufactured with an air capacity of 500 to 25,000 m³/h. The units are equipped with an automatic control system using a Siemens Climatix controller.

WINTER REGIME

The fresh air is preheated on the recuperation with warmer internal air. It is then heated to the required temperature on the heat pump condenser. The heat to be supplied to the supply air is taken from the exchanger (evaporator) in the exhaust air. Since it is necessary to extract energy from the exhaust air after the heat exchanger, it is recommended not to use the most efficient recuperators. If the temperature after the recuperation drops below 0 °C, the heat pump may be shut down. The shut-down time depends then on the specific temperature. For this reason, we recommend installing always a backup heat source (water or electric heating).

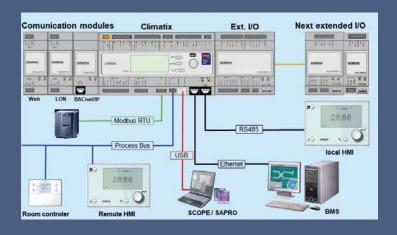


CONTROL SYSTEM

Description of control system

For each version of the air handling unit, it is possible to design a measurement and control system (hereinafter referred to as CS). Due to the large number of variants of the unit and possible ways of managing specific orders (assignment), we prepare a tailor-made control system. The technological scheme and specification of connecting cables is part of the CS project. Along with the control box, we supply the individual components of the control system (sensors, pressure gauges, actuators, etc.), connecting cables are not included. The control box includes a Climatix controller with the display for easy set-up and start-up. This PLC controller is one of the best on the market for controlling air handling units. It ensures comfortable, safe and energy-efficient operation of the units and can be easily adapted to individual customer requirements. The indisputable advantage of this PLC is its wide communication capability including its connection to BMS systems. The control box including the controller with the display is made in plastic or metal versions, depending on the equipment of the unit and the required power.





THE CONTROL AND MEASURING SYSTEM OFFERS:

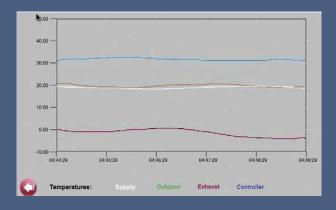
- Good price-performance ratio
- Easy installation
- Simple installation in different variants
- Local and remote administration
- Annual, weekly and daily programs
- Display indicating all data
- Possibility to choose most of European languages
- Temperature and humidity control
- Automatic heating/cooling demand control

- Selection of different operating modes
- Comprehensive control of the unit operation
- Detailed error reporting, including history saving
- Password protection of the advanced settings
- Connection of all control elements in one control box
- Control boxes also for outdoor design and the possibility of placing frequency converters inside
- Uniform marking of connection terminals
- Remote control from PC via internet browser

The Climatix touch panel of the POL8T1.XX/STD series is used for local control and monitoring of air conditioners, heaters and other components supplied by Mandík a.s. with the help of a graphical interface. The controller has intuitive operation, all functions are easy and quick to reach. It can work with several Climatix controllers at the same time. ModBus port or TCP/IP is used for connection to the controller. The touch panel is designed to be mounted on the control box door, the unit's outer panel, or directly in the room. The controller has a colour LCD display with backlight and high resolution (16.7 million colours). It comes in three versions: 4.7", 7" or 12.1".

Display examples:





- Compact dimensions with low thickness
- LCD display with 16.7 million colours
- Capacitive touch screen with LED backlight
- 3 sizes: 4.7", 7" or 12.1"
- Communication via ModBus or Ethernet
- Multiple controllers can be connected at the same time
- Support for most languages
- Each permission level is password protected

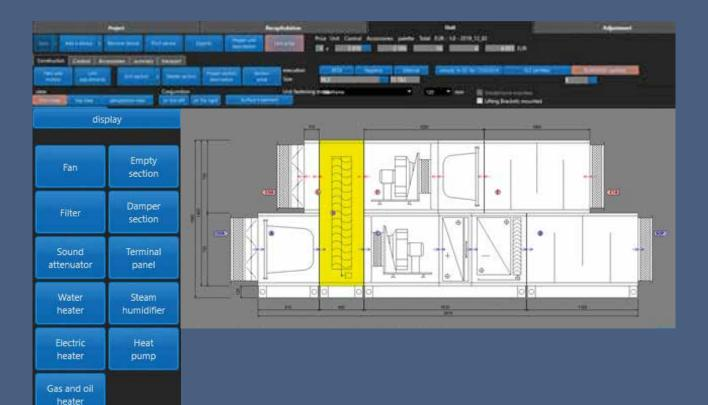


| Monday | Tuesday | Wednesday | Thursday | Friday | Saturday | Sunday | Exception |
|--------|---------|-----------|----------|--------|----------|--------|-----------|
| | | Time | | | v | alue | |
| t | | 00:00 | | | | Frost | |
| 2 | | 00:00 | | | 1 | Frost | |
| 3 | | 00.00 | | | | Frost | |
| 4 | | 00.00 | | | | Frost | |
| 5 | | 00:00 | | | | Frost | |
| - | | OK | | _ | - | | _ |

- Weekly program
- Synchronization with settings in the Climatix controller
- SD card and USB port for data import and export
- 24 V DC power supply
- IP 64 protection

SELECTION SOFTWARE AHUMAN

With the Ahuman software it is easy to design a unit for any customer's wishes and requirements. The software is easy to use and it allows you to get all the necessary technical information about the designed units. The resulting calculation with all technical data can be directly printed or converted to PDF format. For easier work in the design phase, the software allows you to export drawings in DWG (2D and 3D) or BIM formats.



All technical parameters (air flow, pressure losses, energy consumption, acoustic and sheathing parameters) in accordance with EN1886 are confirmed in the Ahuman calculation program based on real tests, technical conditions, standards and European regulations and on the basis of Eurovent and RLT certification. It is possible to choose units with or without Eurovent and RLT certification, or both.





Selection Software AHUMAN

Heater-Condenser

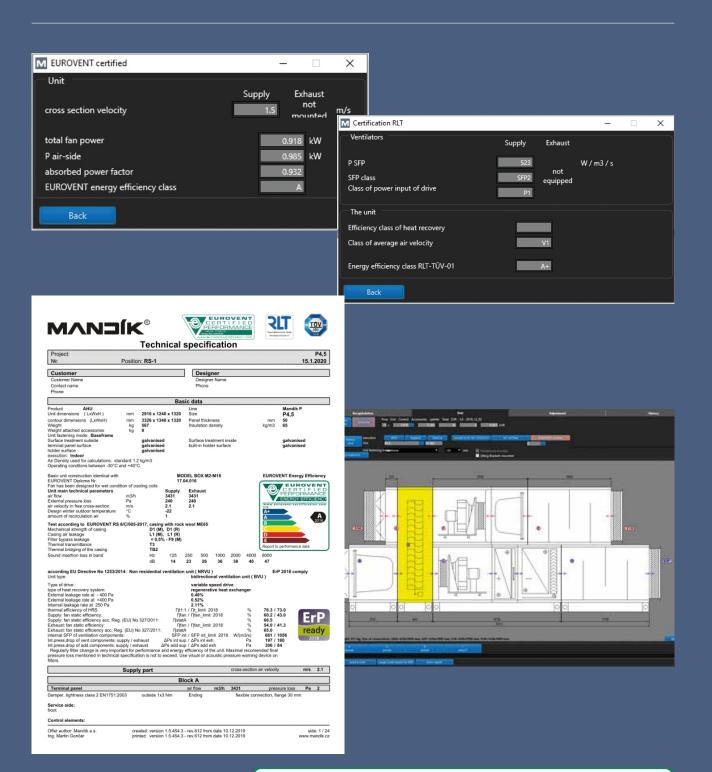
heater

Water

evaporator

recuperator

recuperator





COMPONENTS OF UNITS



RECUPERATOR The units can be equipped with different types of recuperators (plate cross-flow and counter-flow, rotary, glycol types). Efficiency 60-90 %



CONTROL SYSTEM Mandík units have a freely programmable Climatic Siemens controller

14 ()

Ø

..

FAN

The units are equipped with the fans with free impellers, EC and PM-blue types or IE2 and IE3 AC fans with frequency converters.





CONSTRUCTION OF UNITS

Mandík units are with self-supporting construction. The case has the highest mechanical stability D1, high tightness L1, low coefficient of thermal bridges TB2/TB1 and heat transfer from T3 to T1.



CASE

...

By default, the shell is in galvanized design, it is possible to choose also fully coated in any paint or in stainless steel AISI304.

10

DAMPERS

The dampers are made of aluminium profiles with tightness class 2 (can be made with class 4) They can be placed out-

They can be placed outside on the unit or inside.



FILTERS

The units can be equipped with different types of filters (frame, bag, compact, metal and with activated carbon). Filtration classes from G3 to F9 as standard, HEPA on request.



COILS AND ENERGY SOURCES The units can be equipped with water or direct heating and cooling, electric or central steam heaters





PHOTO GALLERY





























MANDÍK, a. s.

Dobříšská 550 267 24 HOSTOMICE Czech Republic Tel.: +420 311 706 706 Fax: +420 311 584 810 E-mail: mandik@mandik.cz

Issue date: December 2019